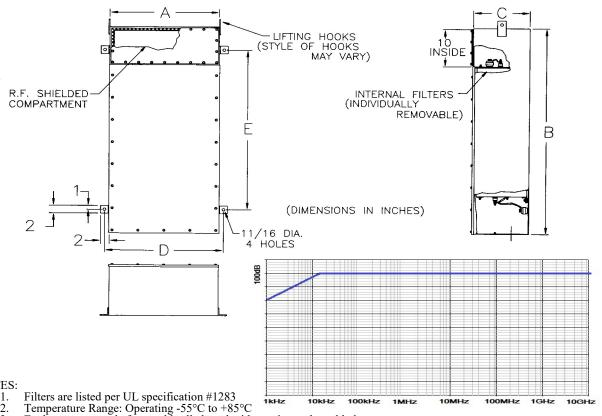




HEMP Filter Cabinets For Tempest Application 100dB from 14kHz to 10GHz IAW UL Safety Specification 1283



NOTES:

- Enclosures are made from cold rolled steel with continuously welded seams
- Filter ground path connecting surfaces shall be tin plated or stainless steel Conduit hubs or clearance holes may be provided if specified when ordering Each phase filter is individually removable
- Internal filters are filed with a non-flammable impregnant and hermetically sealed Legs for floor mounting may be provided if specified when ordering Filters for 300AMP and up have 6" x 2" mounting U-Channel

Part Number	Current Rating (AMP)	Voltage Rating		Frequency		Weight				
		LG / LL VAC	VDC	Rating (Hz)	A±.060	B±.060	C±.060	D±.060	E±.060	Approx. (LBS)
FCULX-4 X 30E2 HEMP	4 x 30	277 / 480	600	60	28	48	6	30	26	220
FCULX-4 X 60E2 HEMP	4 x 60	277 / 480	600	60	28	48	8	30	29	315
FCULX-4 X 100E2 HEMP	4 x 100	277 / 480	600	60	57	60	10	40	48	520
FCULX-4 X 225E2 HEMP	4 x 225	277 / 480	600	60	28	60	16	30	48	750
FCULX-4 X 250E2 HEMP	4 x 250	277 / 480	600	60	28	60	16	30	42	750
FCULX-4 X 300E2 HEMP	4 x 300	277 / 480	600	60	60	84	16	63	44	850
FCULX-4 X 400E2 HEMP	4 x 400	277 / 480	600	60	60	84	16	63	44	975
FCULX-4 X 500E2 HEMP	4 x 500	277 / 480	600	60	60	84	16	63	44	1075
FCULX-4 X 600E2 HEMP	4 x 600	277 / 480	600	60	45	84	34	48	44	1600
FCULX-4 X 800E2 HEMP	4 x 800	277 / 480	600	60	60	72	34	63	44	2400
FCULX-4 X 1000E2 HEMP	4 x 1000	277 / 480	600	60	60	72	34	63	44	2500
FCULX-4 X 1200E2 HEMP	4 x 1200	277 / 480	600	60	96	72	34	99	44	2750
FCULX-4 X 1500E2 HEMP	4 x 1500	277 / 480	600	60	96	72	34	99	44	2900

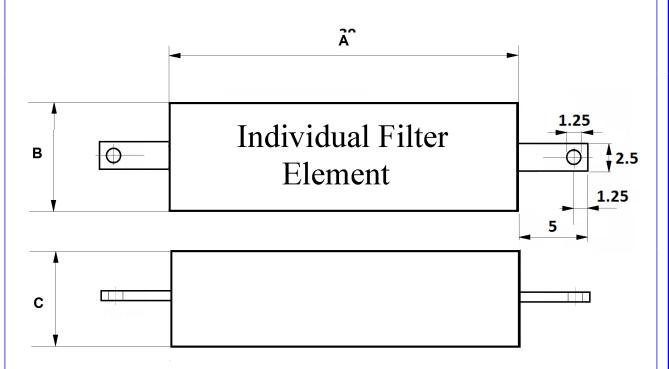
*All Filter Cabinets are also available in 3 line and 4 line configuration







Series FCHS-HEMP Single Individual Filter Elements



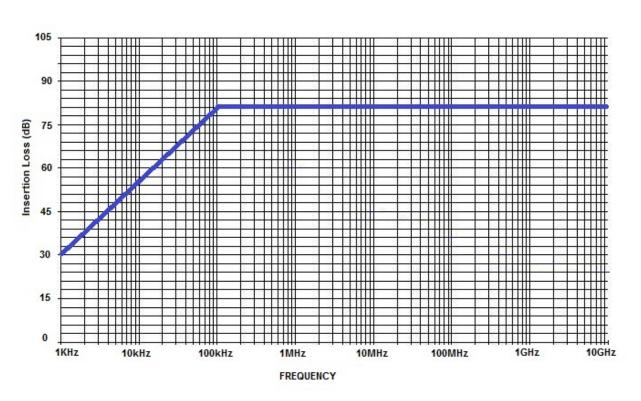
PART	CURRENT	VOLTAGE	FREQ	WIRE	DIMENTIONS (INCH)			INSERTION LOSS (DB)				
NO	RATING (AMP)	RATING (VAC)	RATING (HZ)	SIZE	A	В	С	100kHz	1 MHz	10MHz	100MHz	1GHz
FCH-800- E2	800	277	0-60	2.5 x 0.5 Bus Bar	35	17	14	80	80	80	80	80
FCH-400- E2	400	277	0-60	250MCM	32	16	12	80	80	80	80	80
FCH-100- E2	100	277	0-60	#2	30	14	10	80	80	80	80	80
FCH-60- E2	60	277	0-60	#10	28	14	8	80	80	80	80	80
FCH-30- E2	30	277	0-60	#10	28	14	6	80	80	80	80	80

Phone: (631)-467-5328 Fax: (631-467-5066)





Series FCHS: HEMP Single Individual Filter Elements



ELECTRICAL

CURRENT RATING: The filters shall be capable of withstanding 140% of rated current for 15 minutes without any deterioration.

INSERTION LOSS: The filter shall provide the specified insertion loss of 80 db minimum over its indicated frequency range when measured in accordance with the applicable MIL-STD-220C by a government approved laboratory.

VOLTAGE: The filters shall be capable of operating continuously at full- rated voltage and of withstanding an initial voltage test of twice the rated voltage for one minute.

MECHANICAL

CASE: The filter case shall be made of cold-rolled steel.

FINISH: All filter cases shall be made corrosion-resistant with suitable lacquer over primer. All unfinished grounding surfaces shall be protected by suitable plating.

IMPREGNANT: The impregnant shall be non-flammable as classified by Underwriters Laboratories.

TERMINALS: The terminals shall be made of high temperature alumina ceramic. The ceramic terminal shall have a flexible insulated lead, one end of which is permanently affixed to the terminal. The other end shall be terminated in a permanently affixed lug which shall be mounted on approved flame-retardant insulator.

OPERATING TEMPERATURE

FILTER ELEMENT: Assembly: from 0°F to 104°F (-18°C to 40°C) at rated voltage and full load operations

Components: from 0°F to 150°F (-18°C to 65°C) at rated voltage and full load operations